For professional use only **Not for public distribution**

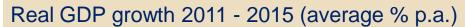
European property market outlook

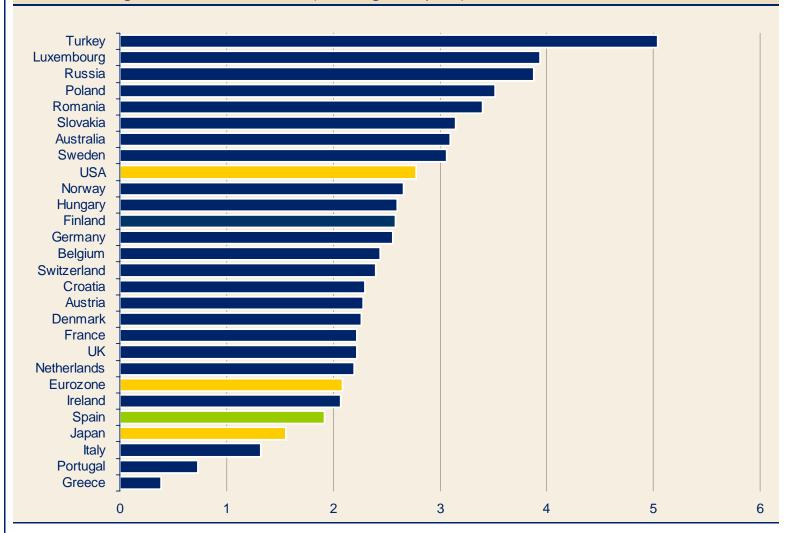
25th March 2011

Alessandro Bronda, Head of Global Property Investor Solutions Aberdeen Asset Management



Southern Europe to lag economic recovery





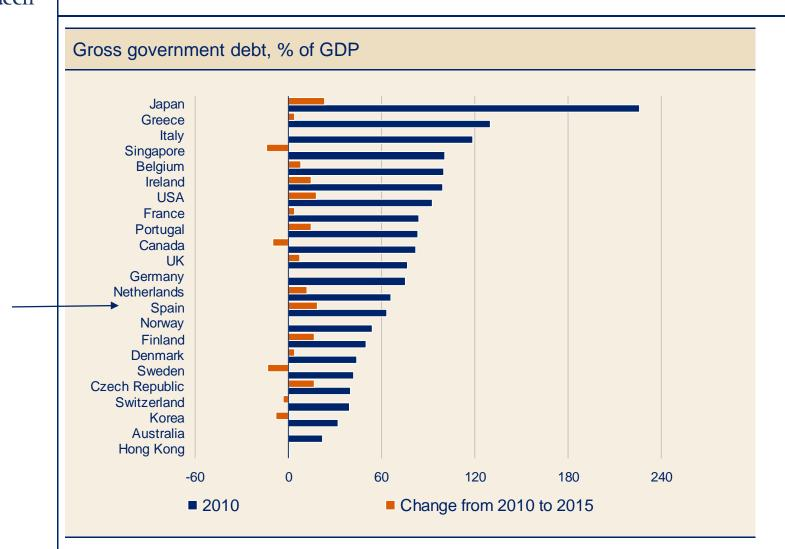
Source: Aberdeen Asset Management, February 2011



Spain's macroeconomic background

- The Spanish economy is expected lag behind core eurozone economies in the next 2-3 years due to an ongoing fiscal squeeze, high levels of household debt, and low competitiveness
- The spread between Spanish 10-year yields and German Bunds hit 225 bps, as yields rose to 5.53% after Moody's cut Spain's rating to Aa2 in March
- Collective wage bargaining agreements, many of them indexed to inflation, locked Spanish companies into salary increases even during crisis, hurting competitiveness
- Should the ECB raise interest rates it would have a stronger negative consequence for Spain, due to a high percentage of floating rate mortgages
- The fiscal crisis is more a consequence of a banking crisis than of excessive government spending
- Due to huge loans to the property/construction and the bursting of the price bubble many banks are undercapitalized by EUR 40-50 billion. This could overwhelm the governments rescue fund which is laid out for EUR 20 billion

Advanced economy debt rising above key 60% ratio



Source: Aberdeen Asset Management, IMF: November 2010

 Worries over high budget deficits and normalisation of interest rates will put pressure on high debt economies



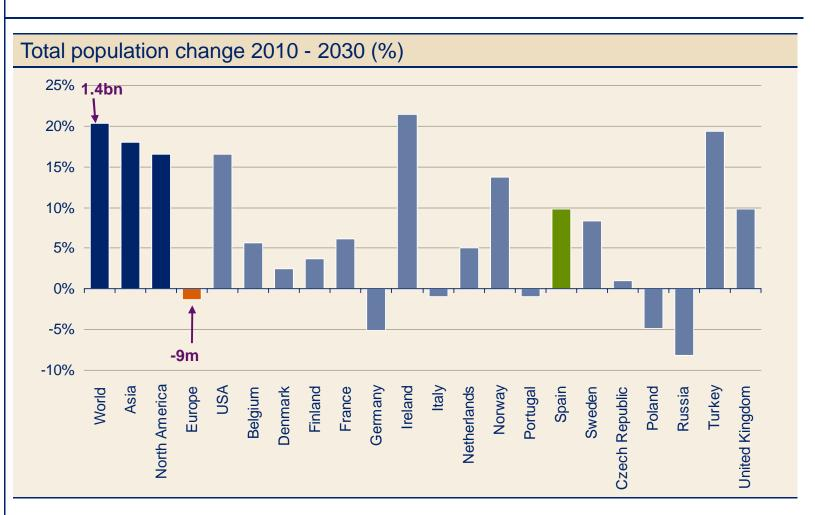
In Europe, Nordics and Germany rank highly

Economic growth prospects scores

		Private debt, % of GDP	Current account balance, % of GDP	Working age population growth	Government debt in 2011, % of GDP
Finland		**	A	**	A
Sweden		**	A	**	κ
Norway		**	A	**	Α
China		**	A	**	Α
Australia		**	**	**	A
India		*	**	A	**
Poland		А.	**	**	*
Germany		**	*	**	**
Netherlands L	ower risk	***	A	**	**
Belgium		**	A	**	***
UK I	ligher risk	***	**	**	**
France		**	**	**	***
US		***	**	A	***
Spain		***	***	**	**
Japan		***	A	***	***
Ireland		***	**	**	***
Italy		**	**	**	***
Portugal		***	***	**	***
Greece	+	**	***	**	***

Source: Aberdeen Asset Management, IMF, Reuters Ecowin, World Economic Forum : October 2010

World population growth will be strong, but not in Europe



• Europe's "working population" has already peaked

Source: United Nations Population Projections, medium variant, Mar 09

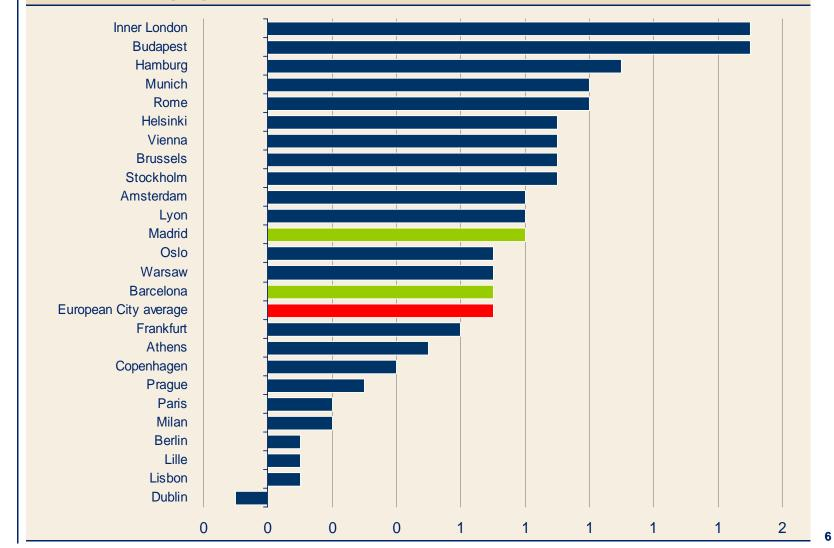
Aberdeen

• Government policies in Europe might change in future: increasing retirement age, incentives for larger families and immigration



Total employment growth

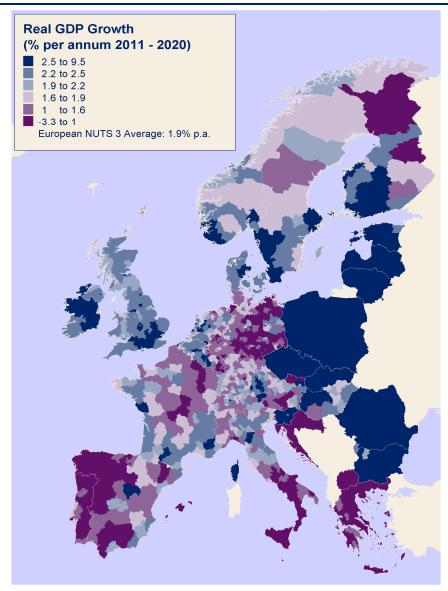
Annual average growth 2011-2015 (in %)



Source: Oxford Economics, December 10

Aberdeen Real GD

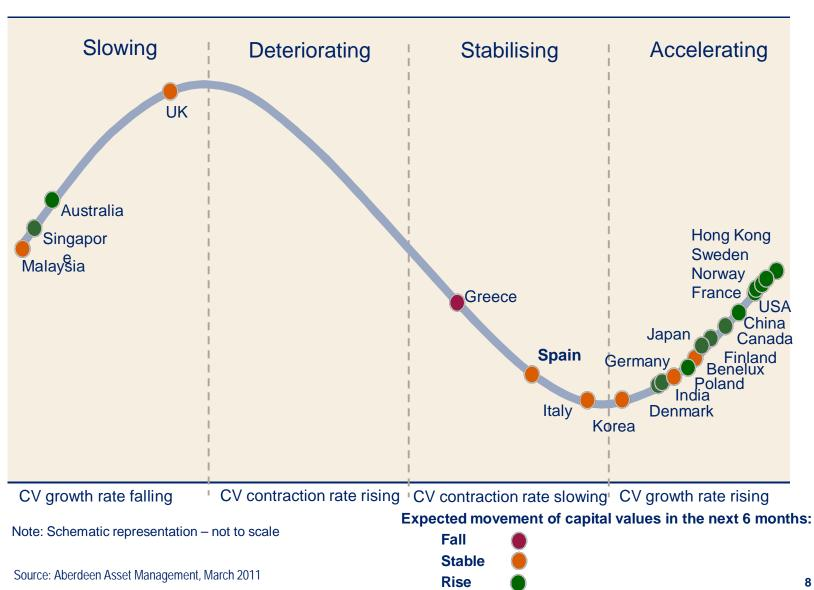




Sources: Oxford Economics and Aberdeen Asset Management, June 10

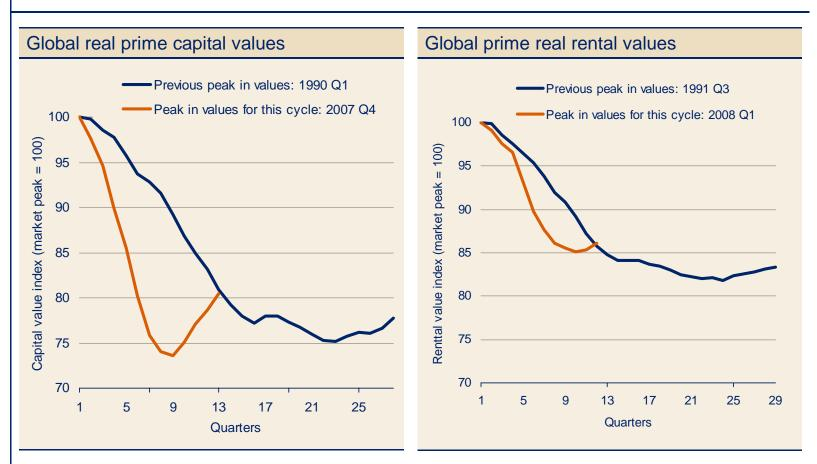
- GDP growth between 2011 and 2020 set to average 1.9% p.a across the NUTS 3 regions
- GDP growth forecasts strongest in CEE and in the Baltics
- The UK, Norway and Benelux also anticipated to outperform
- The best performing areas can be found in Bulgaria and Romania
- The worst performing areas are largely found in southern Italy and eastern Germany

Capital value cycle, global prime all property



Aberdeen

Two downturns compared



 Global real estate values were hit harder than in the last big cycle of the early 1990s, but bottomed out earlier, and are rebounding

Source: Aberdeen Asset Management, Reuters Ecowin : February 2011 Rents seem close to stabilising with a relatively small fall despite a huge peak to trough decline in GDP during the recession

Overheated markets have seen the steepest declines

Capital value movements to Q4 2010 Peak to trough Q4 relative to peak -100% -80% -40% -20% 0% -60% 20% Ireland Russia Japan Spain India Greece Poland Czech Rep. UK USA Norway France Italy Sweden Finland **Netherlands** Turkey Singapore Australia Germany Source: Aberdeen % China Asset Management, NCREIF/MIT, Jones

Aberdeen

Lang LaSalle, IPD:

February 2011

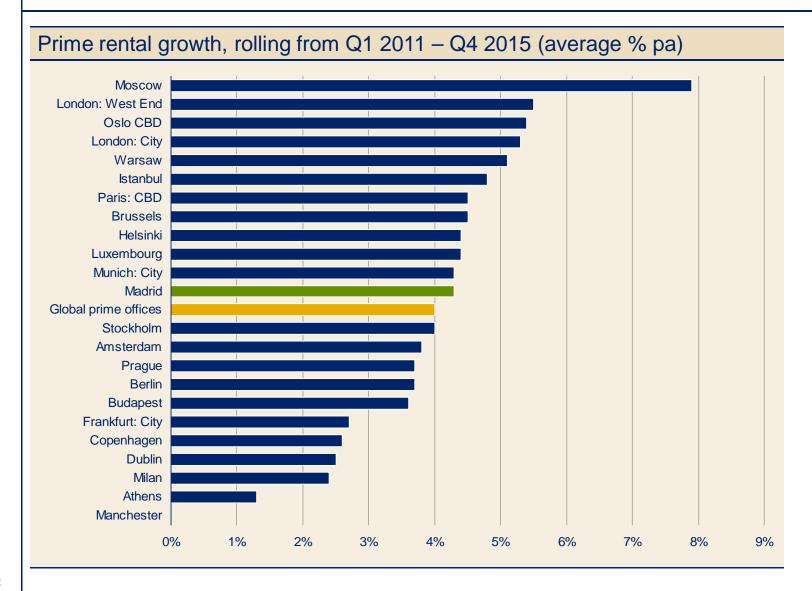
- Capital values have stabilised ahead of letting markets
- Lack of development will limit oversupply
- Pricing has overcorrected in some markets like the UK
- Extreme markets generate attractive mispricing opportunities
- Property looking cheap in a long term context, and against other assets

10

Office vacancy rates Aberdeen Vacancy rates, Q1 2007- Q4 2010 (in %) Change to 2010 Q4 2007 Q1 Dublin Budapest Frankfurt: City Amsterdam Prague Barcelona Milan Stockholm Brussels Madrid Helsinki Munich: City Warsaw London: Central Oslo Paris: CBD Sources: PMA, 15 20 25 0 5 10 PPR, JLL : February 2011

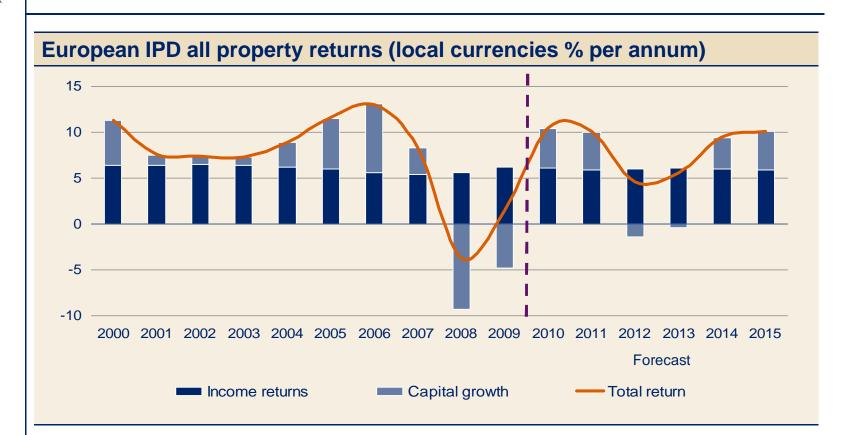


Prime office rental growth forecasts



Source: Aberdeen Asset Management,: December 2011

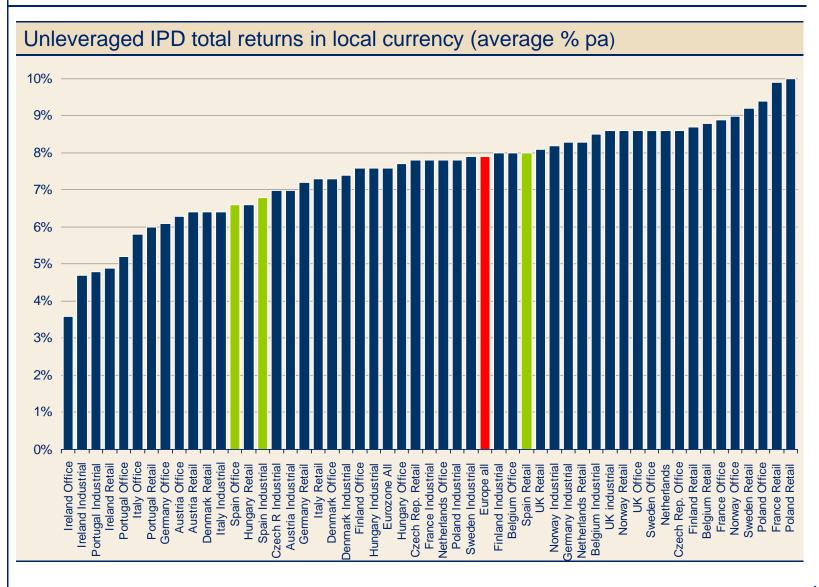
Aberdeen European returns likely to stay firm



- Real estate market recovery to continue into 2011
- Eurozone predicted to deliver 7.6% total returns over the next five years
- Sustainable rental recovery only envisaged from 2012
- Rising interest rates though likely to cap returns from next year

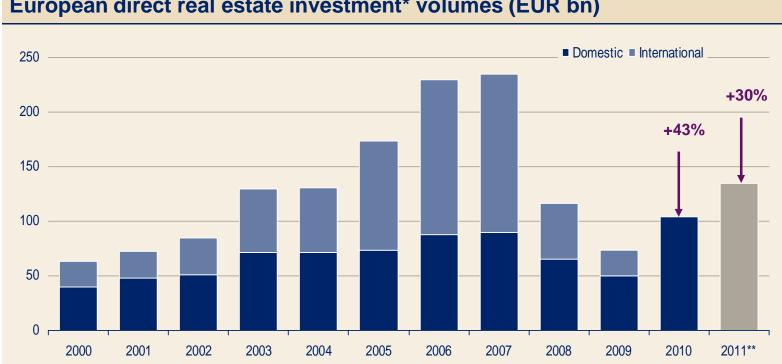
Source: Aberdeen Asset Management : February 2011

Total returns by sector, Europe, Q1 2011 – Q4 2015



Source: Aberdeen Asset Management, February 2011

Investment activity continues to gain momentum

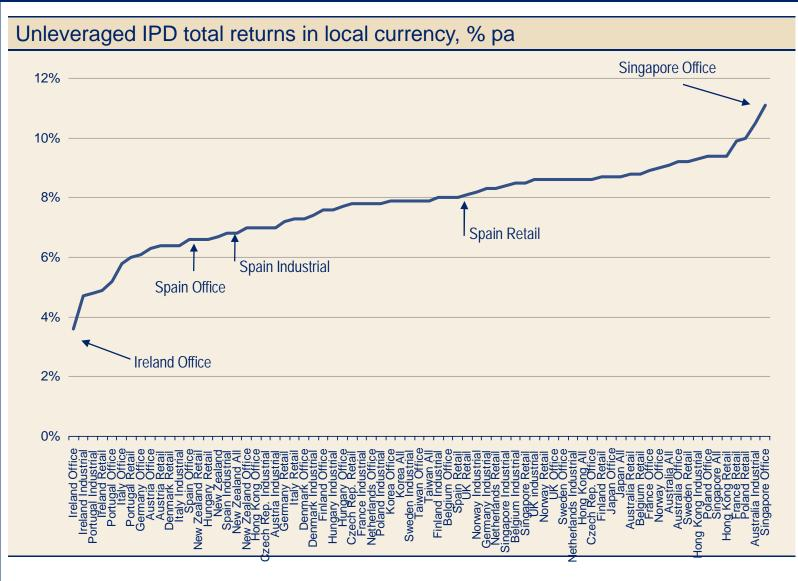


European direct real estate investment* volumes (EUR bn)

- Deal sizes remain small, as banks are not that keen about financing larger deals
- Equity players in a good position
 - More distressed sales could occur later on
- Institutions are expected to increase their property allocations (direct and indirect)

* Only commercial, excluding residential ** 2011 is a forecast Sources: Jones Lang LaSalle, CBRF and Aberdeen Asset Management

Total returns by segment, global, Q1 2011 – Q4 2015



Source: Aberdeen Asset Management, February 2011

Aberdeen Global property total return forecasts

'All property' total return Q1 2011 to Q4 2015 (% pa) Income Return Capital Return Canada APAC CEE Nordics Global UK USA Eurozone 2 6 8 10 0 4

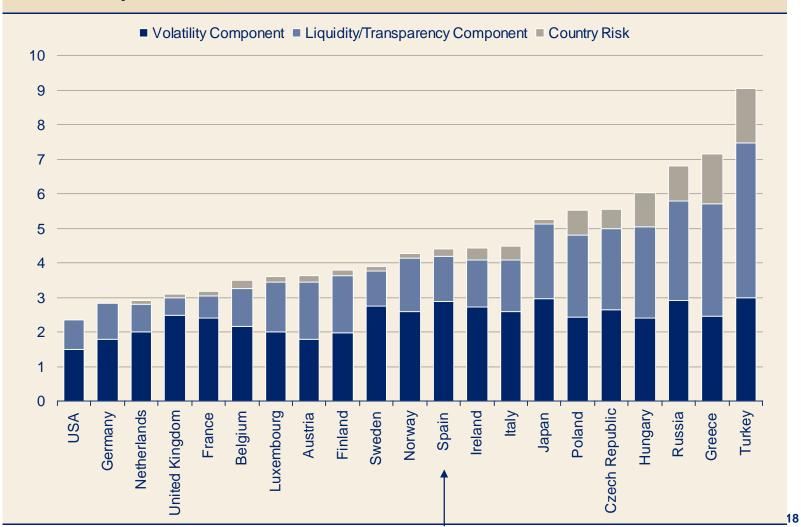
- Canada and CEE stand out with high income returns
- Asia-Pacific and Nordics should benefit from above average capital returns

Source: Aberdeen Asset Management

Aberdeen

Wide spectrum of risk from European real estate

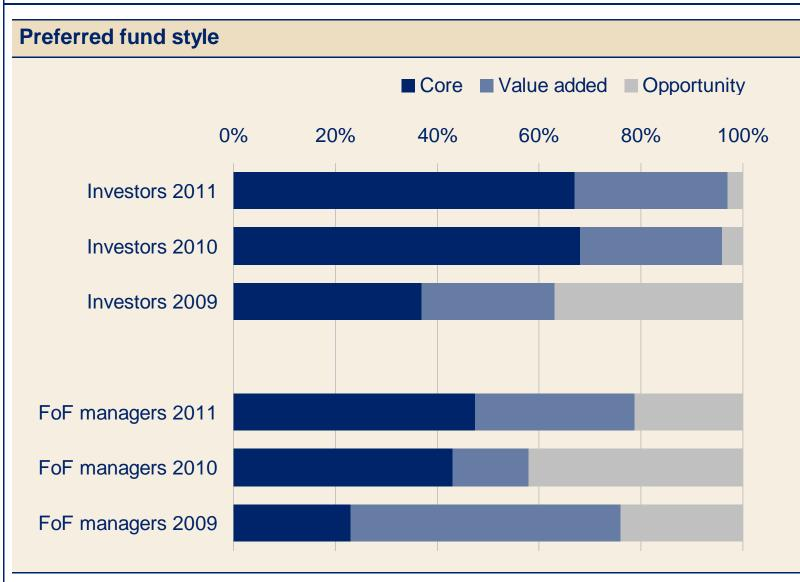
Office risk premium, %



Source: Aberdeen Asset Management



Investors' style preferences have changed





Investor trends

- Less appetite for risk
 - Core funds are 'in'; opportunity funds are 'out'
 - More restricted use of debt
 - Greater home country bias
 - More interest in diversified funds

• Search for greater control

- JVs; segregated direct property mandates
- Investor participation in UACs / IC's
- Increased regulation (e.g. EU AIFM Directive)
- Temporary Permanent Permanent

Permanent

Temporary

Permanent

Temporary

Temporary

- Search for greater alignment of interest
 - Fee and remuneration structures



Disclaimer

Important Information

FOR PROFESSIONAL INVESTORS ONLY - NOT FOR USE BY PRIVATE INDIVIDUALS

Issued by Aberdeen Asset Managers Limited, Bow Bells House, 1 Bread Street, London, EC4M 9HH. Authorised and regulated by the Financial Services Authority.

This document is strictly for information purposes only and should not be considered as an offer, or solicitation, to deal in any of the investments mentioned herein. Aberdeen reserves the right to make changes and corrections to any information in this document at any time, without notice.

This document does not constitute investment research as defined under EU Directive 2003/125/EC. Any research or analysis used in the preparation of this document has been procured by Aberdeen for its own use and may have been acted on for its own purpose. Some of the information in this document may contain projections or other forward looking statements regarding future events or future financial performance of countries. markets or companies. These statements are only predictions and actual events or results may differ materially. The reader must make their own assessment of the relevance, accuracy and adequacy of the information contained in this document and make such independent investigations, as they may consider necessary or appropriate for the purpose of such assessment. Any opinion or estimate contained in this document is made on a general basis and is not to be relied on by the reader as advice. Neither Aberdeen nor any of its employees, associated group companies or agents has given any consideration to nor have they or any of them made any investigation of the investment objectives, financial situation or particular need of the reader, any specific person or group of persons. Accordingly, no warranty whatsoever is given and no liability whatsoever is accepted for any loss arising whether directly or indirectly as a result of the reader, any person or group of persons acting on any information, opinion or estimate contained in this document.



Property Markets / Spain

- Office prime yields Q4 2010, Barcelona: 6.0% and Madrid at 5.75%.
- Retail prime yields Q4 2010, Barcelona: 5.25% and Madrid at 5.25%
- We expect prime yields to come under some downward pressure in 2011 due to a search for yield from pan-European investors, and the perception that Spain is better placed for a recovery than the rest of southern Europe.
- Yields are more likely to rise next year, as interest rates begin to rise, with the ECB recently indicating that it is close to raising interest rates
- Prices of residential property in Spain are 20% down from their peak, but the overall decline has been modest relative to other markets with similar large overhangs of housing, such as the USA and Ireland
- The correction in the housing market has been less severe than in the commercial real estate sector, with the latter representing the best opportunity for medium to long term investors
- Our analysis, based upon our long term views on risk and potential return, indicate that Spain is broadly priced at fair value
- The retail sector offers the best opportunity on a long term basis to capture excess returns, whereas the office market is less attractive as yields for the overall market are relatively low